# LABOR MARKET INFORMATION **CITY OF PHOENIX COMMUNITY & ECONOMIC DEVELOPMENT**

**Quarter 1 2024** 

### **ESSENTIALS**

LABOR F 2.682		
2,682	,5/9	
5	SOURCE: ACA, AZ OEO, P	hoenix MSA, Jan. 24
EMPLOY		
2,591	1,144	
	SOURCE: ACA, AZ OEO, P	hoenix MSA, Jan. 24
	MPLOYED	
	SOURCE: BLS, State of AZ	, U-6 minus U-5, 2023
	,435	
	SOURCE: ACA, AZ OEO, P	
		CE
1,328	,//2	
	SOURCE: Lightcast, Phoen	ix MSA, Dec. 23
WAGE INFOR	ΜΑΤΙΟ	N
	PHOENIX MSA	STATE OF AZ
AVERAGE WAGE	\$33.99	\$32.59
S	OURCE: ACA, AZ OEO, Pł	noenix MSA, Jan. 24
MEDIAN WAGE	\$22.25	\$21.77
S	OURCE: ACA, AZ OEO, 20	022 Occup. Employment
HOUSEHOLD INCOME	\$72,211	\$65,913

HOUSEHOLD INCOME \$72,211 \$65,913

SOURCE: Lightcast, Phoenix MSA, 2021

## DEFINITIONS

Labor Force: Combined total of employed & unemployed people. Labor Force Participation Rate: The labor force as % of the civilian noninstitutional population. Maginally Attached: Persons who want a job, have searched for work during the prior 12 months, & were available to take a job during the reference week, but had not looked for work in the past

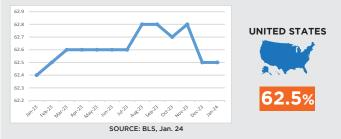
Not In The Labor Force: Includes persons aged 16 years & older in the civilian noninstitutional

Not in the Labor Force: includes persons aged is years & older in the civilian noninstitutional population who are neither employed dor unemployed. Underemployment: Workers who are highly skilled but working in low paying or low skill jobs & part-time workers who would prefer to be full-time. Unemployed: Individual who are actively seeking work, but have not found employment.

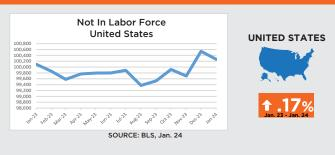
#### **UNEMPLOYMENT RATE**



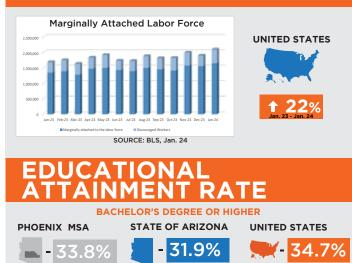
RATE ION



## NOT IN LABOR FORCE



## MARGINALLY ATTACHED



SOURCE: Lightcast, Ed. Attainment Snapshot